

Features

- Lead free as standard
- RoHS compliant*
- Leadless
- High speed



Switching Chip Diode Series - 1206

General Information

The markets of portable communications, computing and video equipment are challenging the semiconductor industry to develop increasingly smaller electronic components.

Bourns offers small-signal high-speed Switching Diodes for switching digital signal applications, in compact chip package 1206 size format, which offers PCB real estate savings and are considerably smaller than competitive parts. The Switching Diodes offer a forward current of 100 mA, a reverse voltage of 80 V and also have a low leakage reverse current option. The diodes are lead-free with Cu/Ni/Au plated terminations and are compatible with lead-free manufacturing processes, conforming to many industry and government regulations on lead-free components.

Bourns® Chip Diodes conform to JEDEC standards, are easy to handle on standard pick and place equipment and their flat configuration minimizes roll away.


Electrical Characteristics (@ T_A = 25 °C Unless Otherwise Noted)

Parameter	Symbol	CD1206-S0180	CD1206-S0180R	Unit
Forward Voltage (Max.)	V_{F}	$(l_f = 100 \text{ mA})$	1.00 (I _f = 100 mA)	V
Capacitance Between Terminals (Max.)	C _T	(f = 100 MHz,	3 , V _r = 1 V DC)	pF
Reverse Recovery Time (Max.)	t _{rr}	$(V_r = 6V, I_f = 10)$	4 mA, R _L = 50 Ω)	nS
Reverse Current (Max.)	^I R	0.1 (V _r = 80 V)	0.05 (V _r = 75 V)	μA

Absolute Ratings (@ TA = 25 °C Unless Otherwise Noted)

Parameter	Symbol	CD1206-S0180	CD1206-S0180R	Unit
Repetitive Peak Reverse Voltage	V _{RRM}	90	90	V
Reverse Voltage	v _R	80	80	V
Average Forward Current	Io	100	100	mA
Forward Current, Surge Peak	I _{surge}	1*	1*	A
Power Dissipation	PD	300	300	mW
Storage Temperature	T _{STG}	-55 to +125		°C
Junction Temperature	ТЈ	-55 to +125		°C

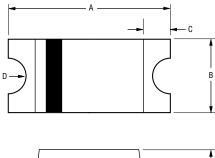
Condition: 8.3 ms single half sine-wave superimposed on rate load (JEDEC method).



Switching Chip Diode Series - 1206

BOURNS®

Product Dimensions

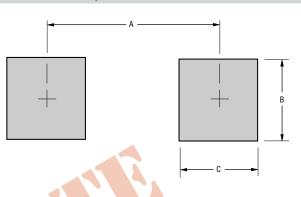




Dimension	1206	
А	3.00 - 3.20	
	(0.118 - 0.126)	
В	1.40 - 1.60	
	(0.055 - 0.063)	
С	0.50 Typ.	
	(0.020) Typ.	
D	0.25 R Typ.	
	(0.010)	
Е	0.90 - 1.10	
	(0.035 - 0.043)	

DIMENSIONS: $\frac{MM}{(INCHES)}$

Recommended Pad Layout



Dimension	1206
A (Max.)	_ 3.00_
	(0.118)
B (Min.)	1.60
D (IVIIII.)	(0.063)
C (Min.)	1.40
C (Min.)	(0.055)

DIMENSIONS: $\frac{MM}{(INCHES)}$

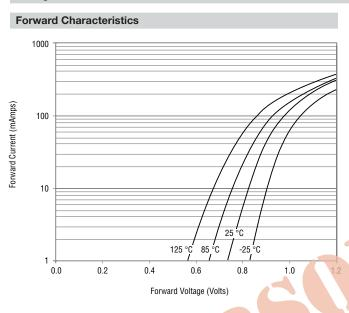
Physical Specifications

Typical Part Marking

Switching Chip Diode Series - 1206

BOURNS®

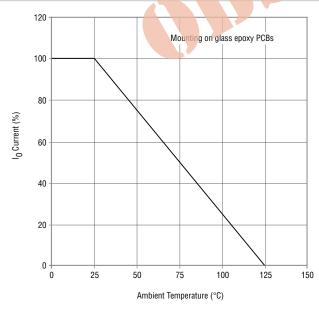
Rating and Characteristic Curves: CD1206-S0180



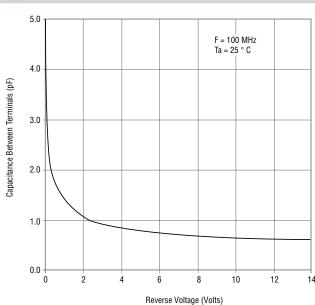
Reverse Characteristics 100 10 110 1125 °C 0.1 25 °C 0.1 0.1 0.20 30 40 50 60 70 80

Reverse Voltage (Volts)

Derating Curve



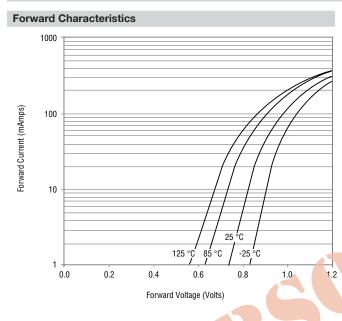
Capacitance Between Terminals

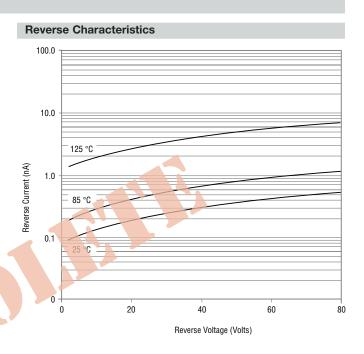


Switching Chip Diode Series - 1206

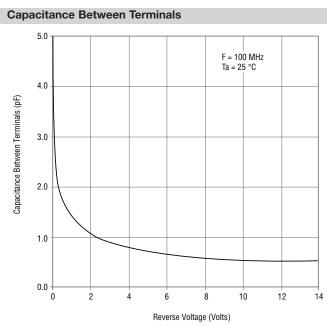
BOURNS®

Rating and Characteristic Curves: CD1206-S0180R



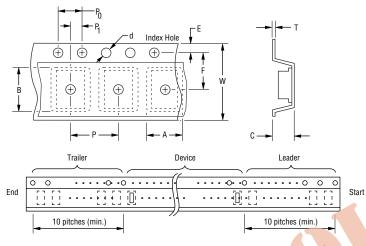


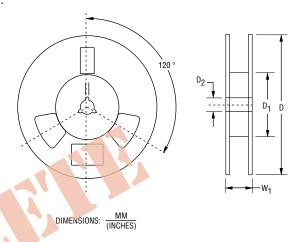
120 Mounting on glass epoxy PCBs 100 80 40 40 20 40 40 40 Ambient Temperature (°C)



Packaging Information

The product will be dispensed in Tape and Reel format (see diagram below).





Direction of Feed

Devices are packed in accordance with EIA standard RS-481-A and specifications shown here.

Item	Symbol	1206
Carrier Width	А	$\frac{1.70 \pm 0.10}{(0.067 - 0.004)}$
Carrier Length	В	$\frac{3.40 \pm 0.10}{(0.134 - 0.004)}$
Carrier Depth	С	$\frac{1.25 \pm 0.10}{(0.049 - 0.004)}$
Sprocket Hole	d	$\frac{1.55 \pm 0.10}{(0.061 - 0.004)}$
Reel Outside Diameter	D	<u>178</u> (7.008)
Reel Inner Diameter	D ₁	<u>60.0</u> MIN.
Feed Hole Diameter	D ₂	$\frac{13.0 \pm 0.20}{(0.512 - 0.008)}$
Sprocket Hole Position	E	$\frac{1.75 \pm 0.10}{(0.069 - 0.004)}$
Punch Hole Position	F	$\frac{3.50 \pm 0.05}{(0.138 - 0.002)}$
Punch Hole Pitch	Р	$\frac{4.00 \pm 0.10}{(0.157 - 0.004)}$
Sprocket Hole Pitch	P ₀	$\frac{4.00 \pm 0.10}{(0.157 - 0.004)}$
Embossment Center	P ₁	$\frac{2.00 \pm 0.05}{(0.079 - 0.002)}$
Overall Tape Thickness	Т	$\frac{0.20 \pm 0.05}{(0.008 - 0.002)}$
Tape Width	W	$\frac{8.00 \pm 0.20}{(0.315 - 0.008)}$
Reel Width	W ₁	13.5 (0.531) MAX.
Quantity per Reel		3,000