

### Features

- Good performance and cost-effective
- Designed to meet IEEE 802.3u (100 Base-T)
- Expanded temperature range: -40 to +125 °C
- RoHS compliant\* and halogen free\*\*

SM91071AL – 10/100 Base-T Transformer

AEC-Q200 compliant

#### **Additional Information**

Click these links for more information:



Electrical Specifications @ 25 °C

Leakage Inductance (100 kHz, 0.1 V) TD with TX Shorted 0.5 $\mu$ H Max. RD with RX Shorted 0.5 $\mu$ H Max. Turns Ratio TD : TX	OCL (100 kHz, 0.1 V, 8 mA DC Bias) 350 µH Min.
TD with TX Shorted $0.5 \mu$ H Max.         RD with RX Shorted $0.5 \mu$ H Max.         Turns Ratio       TD : TX	Leakage Inductance (100 kHz $0.1$ V)
RD with RX Shorted0.5 μH Max.         Turns Ratio         TD : TX1 : 1 (±2 %)         RD : RX1 : 1 (±2 %)         DCR         TD & RD	TD with TX Shorted $0.5 \mu$ H Max
Turns Ratio         TD : TX	
TD : TX	
RD : RX	
TD & RD	· · · · · · · · · · · · · · · · · · ·
TX & RX       1.4 ohm Max.         Insertion Loss (TD to TX & RD to RX)         1-100 MHz       -1.1 dB Max.         Return Loss (TD to TX & RD to RX)         with 100 ohm load)         1-40 MHz         -10+20*log (f/80 MHz) dB Min.         Cross Talk (Between Each Channel)         1-60 MHz         -100 MHz         -35 dB Min.         60-100 MHz         -35 dB Min.         60-100 MHz         -35 dB Min.         60-100 MHz         -37 dB Min.         60-100 MHz         -37 dB Min.         60-100 MHz         -30 dB Min.         0100 MHz         -35 dB Min.         60 MHz	DCR
Insertion Loss (TD to TX & RD to RX)           1-100 MHz	TD & RD 1.0 ohm Max.
Insertion Loss (TD to TX & RD to RX)           1-100 MHz	TX & RX 1.4 ohm Max.
1-100 MHz1.1 dB Max.         Return Loss (TD to TX & RD to RX         with 100 ohm load)         1-40 MHz16 dB Min.         40-100 MHz	Insertion Loss (TD to TX & RD to RX)
Return Loss (TD to TX & RD to RX with 100 ohm load) 1-40 MHz16 dB Min. 40-100 MHz 10+20*log (f/80 MHz) dB Min. Cross Talk (Between Each Channel) 1-60 MHz40 dB Min. 60-100 MHz35 dB Min. Common Mode Rejection (TD to TX & RD to RX) 1-60 MHz37 dB Min. 60-100 MHz37 dB Min. 60-100 MHz30 dB Min. Differential to Common Mode Rejection Ratio (TD to TX & RD to RX) 30 MHz35 dB Min. 60 MHz35 dB Min. Hi-Pot (TD to TX & RD to RX @ 1 mA, 60 sec.) 	1-100 MHz1.1 dB Max.
with 100 ohm load) 1-40 MHz16 dB Min. 40-100 MHz 10+20*log (f/80 MHz) dB Min. Cross Talk (Between Each Channel) 1-60 MHz40 dB Min. 60-100 MHz35 dB Min. Common Mode Rejection (TD to TX & RD to RX) 1-60 MHz37 dB Min. 60-100 MHz37 dB Min. 00 MHz30 dB Min. Differential to Common Mode Rejection Ratio (TD to TX & RD to RX) 30 MHz35 dB Min. 60 MHz35 dB Min. Hi-Pot (TD to TX & RD to RX @ 1 mA, 60 sec.) 	Return Loss (TD to TX & RD to RX
40-100 MHz 	with 100 ohm load)
40-100 MHz 	
Cross Talk (Between Each Channel) 1-60 MHz40 dB Min. 60-100 MHz35 dB Min. Common Mode Rejection (TD to TX & RD to RX) 1-60 MHz37 dB Min. 60-100 MHz30 dB Min. Differential to Common Mode Rejection Ratio (TD to TX & RD to RX) 30 MHz35 dB Min. 60 MHz35 dB Min. Hi-Pot (TD to TX & RD to RX) (@ 1 mA, 60 sec.) 	
Cross Talk (Between Each Channel) 1-60 MHz40 dB Min. 60-100 MHz35 dB Min. Common Mode Rejection (TD to TX & RD to RX) 1-60 MHz37 dB Min. 60-100 MHz30 dB Min. Differential to Common Mode Rejection Ratio (TD to TX & RD to RX) 30 MHz35 dB Min. 60 MHz35 dB Min. Hi-Pot (TD to TX & RD to RX) (@ 1 mA, 60 sec.) 	10+20*log (f/80 MHz) dB Min.
60-100 MHz35 dB Min. Common Mode Rejection (TD to TX & RD to RX) 1-60 MHz37 dB Min. 60-100 MHz30 dB Min. Differential to Common Mode Rejection Ratio (TD to TX & RD to RX) 30 MHz35 dB Min. 60 MHz35 dB Min. 60 MHz35 dB Min. Hi-Pot (TD to TX & RD to RX @ 1 mA, 60 sec.) 	
Common Mode Rejection (TD to TX & RD to RX) 1-60 MHz37 dB Min. 60-100 MHz30 dB Min. Differential to Common Mode Rejection Ratio (TD to TX & RD to RX) 30 MHz35 dB Min. 60 MHz35 dB Min. Hi-Pot (TD to TX & RD to RX @ 1 mA, 60 sec.) 	1-60 MHz40 dB Min.
(TD to TX & RD to RX) 1-60 MHz37 dB Min. 60-100 MHz30 dB Min. Differential to Common Mode Rejection Ratio (TD to TX & RD to RX) 30 MHz35 dB Min. 60 MHz35 dB Min. Hi-Pot (TD to TX & RD to RX @ 1 mA, 60 sec.) 	60-100 MHz35 dB Min.
1-60 MHz37 dB Min. 60-100 MHz30 dB Min. Differential to Common Mode Rejection Ratio (TD to TX & RD to RX) 30 MHz35 dB Min. 60 MHz35 dB Min. Hi-Pot (TD to TX & RD to RX @ 1 mA, 60 sec.) 	Common Mode Rejection
60-100 MHz30 dB Min. Differential to Common Mode Rejection Ratio (TD to TX & RD to RX) 30 MHz35 dB Min. 60 MHz35 dB Min. Hi-Pot (TD to TX & RD to RX @ 1 mA, 60 sec.) 	(TD to TX & RD to RX)
Differential to Common Mode Rejection Ratio (TD to TX & RD to RX) 30 MHz35 dB Min. 60 MHz35 dB Min. Hi-Pot (TD to TX & RD to RX @ 1 mA, 60 sec.) 	1-60 MHz37 dB Min.
Rejection Ratio (TD to TX & RD to RX) 30 MHz35 dB Min. 60 MHz35 dB Min. Hi-Pot (TD to TX & RD to RX @ 1 mA, 60 sec.) 	60-100 MHz30 dB Min.
(TD to TX & RD to RX)         30 MHz	Differential to Common Mode
30 MHz35 dB Min. 60 MHz35 dB Min. Hi-Pot (TD to TX & RD to RX @ 1 mA, 60 sec.) 	,
60 MHz35 dB Min. Hi-Pot (TD to TX & RD to RX @ 1 mA, 60 sec.) 	
Hi-Pot (TD to TX & RD to RX @ 1 mA, 60 sec.) 	30 MHz35 dB Min.
<ul> <li>@ 1 mÅ, 60 sec.)</li> <li></li></ul>	
Storage Temperature40 to +125 °C Operating Temperature40 to +125 °C Moisture Sensitivity Level	
Operating Temperature40 to +125 °C Moisture Sensitivity Level	
Moisture Sensitivity Level1	
ESD Classification (HBM)N/A	
	ESD Classification (HBM)N/A
Packaging Specifications	Packaging Specifications

### Packaging Specifications





\* RoHS Directive 2015/863, Mar 31, 2015 and Annex.

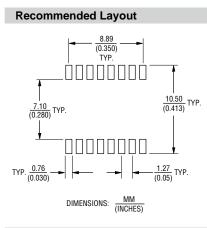
\*\* Bourns considers a product to be "halogen free" if (a) the Bromine (Br) content is 900 ppm or less; (b) the Chlorine (Cl) content is 900 ppm or less; and (c) the total Bromine (Br) and Chlorine (Cl) content is 1500 ppm or less.

Specifications are subject to change without notice.

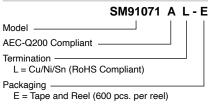
Users should verify actual device performance in their specific applications.

The products described herein and this document are subject to specific legal disclaimers as set forth on the last page of this document, and at www.bourns.com/docs/legal/disclaimer.pdf.

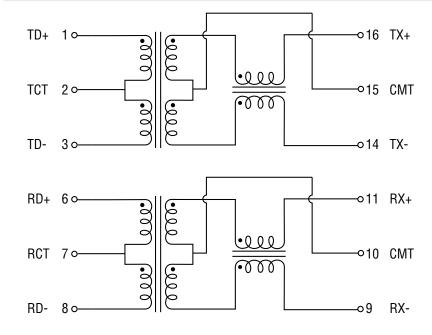
**Product Dimensions** 12.80 ± 0.25 (0.504 ± 0.010) 8.89 ± 0.25  $(0.350 \pm 0.010)$ 88888888 BYYWW  $\frac{9.50 \pm 0.25}{(0.374 \pm 0.010)}$  $\frac{6.90 \pm 0.25}{(0.272 \pm 0.010)}$ SM91071AL 88888888 PIN 1  $\frac{1.27 \pm 0.13}{(0.05 \pm 0.005)}$ COPLANARITY 0.10 (0.004) MAX  $\frac{5.65 \pm 0.25}{(0.222 \pm 0.010)}$ ŧ 0.46 ± 0.10 0.13 MIN (0.005) (0.018 ± 0.004)  $\frac{0.30 \pm 0.10}{(0.012 \pm 0.004)}$ 0°~8 0.70 ± 0.15 (0.028 ± 0.006)



#### How To Order



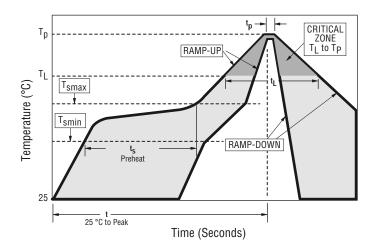
### Electrical Schematic



# SM91071AL - 10/100 Base-T Transformer

### BOURNS

Solder Profile



Profile Features	Pb Free Assembly	
Average Ramp-up Rate	3 °C/second max.	
Preheat		
Temperature min. (T <sub>S</sub> min)	150 °C	
Temperature max. (T <sub>S</sub> max)	200 °C	
Time (t <sub>S</sub> min. to t <sub>S</sub> max.)	60 ~ 180 s	
Liquidus Temperature: TL	217 °C	
Time above Liquidus Temperature: tL	60 ~ 150 s	
Peak Temperature: TP	245-250 °C	
Time within 5 °C of Actual Peak Temperature: $\ensuremath{t_{\text{p}}}$	20 ~ 40 s	
Ramp-down Rate from Peak Temperature	6 °C/s max.	
Time 25 °C to Peak: t <sub>TO PEAK</sub>	8 minutes max.	

Specifications are subject to change without notice.

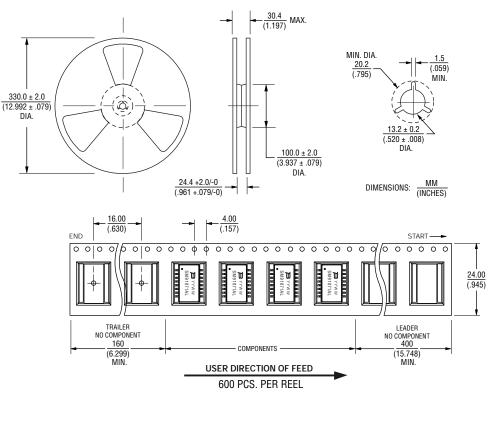
Users should verify actual device performance in their specific applications. The products described herein and this document are subject to specific legal disclaimers as set forth on the last page of this document, and at <u>www.bourns.com/docs/legal/disclaimer.pdf</u>.

# SM91071AL - 10/100 Base-T Transformer

### BOURNS

#### **Packaging Specifications**

Specifications and tolerances comply with EIA-481 requirements.



DIMENSIONS: MM (INCHES)

## BOURNS®

Americas: Tel: +1 951-781-5500 • Email: <u>americus@bourns.com</u> Mexico: Tel: +52-614-478-0400 • Email: <u>mexicus@bourns.com</u> Asia: Tel: +886-2-2562-4117 • Email: <u>asiacus@bourns.com</u> EMEA: Tel: +36 88 885 877 • Email: <u>eurocus@bourns.com</u> www.bourns.com

### REV. 06/24

Specifications are subject to change without notice. Users should verify actual device performance in their specific applications. The products described herein and this document are subject to specific legal disclaimers as set forth on the last page of this document, and at <u>www.bourns.com/docs/legal/disclaimer.pdf</u>.

### **Legal Disclaimer Notice**

This legal disclaimer applies to purchasers and users of Bourns<sup>®</sup> products manufactured by or on behalf of Bourns, Inc. and its affiliates (collectively, "Bourns").

Unless otherwise expressly indicated in writing, Bourns<sup>®</sup> products and data sheets relating thereto are subject to change without notice. Users should check for and obtain the latest relevant information and verify that such information is current and complete before placing orders for Bourns<sup>®</sup> products.

The characteristics and parameters of a Bourns<sup>®</sup> product set forth in its data sheet are based on laboratory conditions, and statements regarding the suitability of products for certain types of applications are based on Bourns' knowledge of typical requirements in generic applications. The characteristics and parameters of a Bourns<sup>®</sup> product in a user application may vary from the data sheet characteristics and parameters due to (i) the combination of the Bourns<sup>®</sup> product with other components in the user's application, or (ii) the environment of the user application itself. The characteristics and parameters of a Bourns<sup>®</sup> product with other components of a Bourns<sup>®</sup> product also can and do vary in different applications and actual performance may vary over time. Users should always verify the actual performance of the Bourns<sup>®</sup> product in their specific devices and applications, and make their own independent judgments regarding the amount of additional test margin to design into their device or application to compensate for differences between laboratory and real world conditions.

Unless Bourns has explicitly designated an individual Bourns<sup>®</sup> product as meeting the requirements of a particular industry standard (e.g., IATF 16949) or a particular qualification (e.g., UL listed or recognized), Bourns is not responsible for any failure of an individual Bourns<sup>®</sup> product to meet the requirements of such industry standard or particular qualification. Users of Bourns<sup>®</sup> products are responsible for ensuring compliance with safety-related requirements and standards applicable to their devices or applications.

Bourns<sup>®</sup> products are not recommended, authorized or intended for use in nuclear, lifesaving, life-critical or life-sustaining applications, nor in any other applications where failure or malfunction may result in personal injury, death, or severe property or environmental damage. Unless expressly and specifically approved in writing by two authorized Bourns representatives on a case-by-case basis, use of any Bourns<sup>®</sup> products in such unauthorized applications might not be safe and thus is at the user's sole risk. Life-critical applications include devices identified by the U.S. Food and Drug Administration as Class III devices and generally equivalent classifications outside of the United States.

Bourns expressly identifies those Bourns<sup>®</sup> standard products that are suitable for use in automotive applications on such products' data sheets in the section entitled "Applications." Unless expressly and specifically approved in writing by two authorized Bourns representatives on a case-by-case basis, use of any other Bourns<sup>®</sup> standard products in an automotive application might not be safe and thus is not recommended, authorized or intended and is at the user's sole risk. If Bourns expressly identifies a sub-category of automotive application in the data sheet for its standard products (such as infotainment or lighting), such identification means that Bourns has reviewed its standard product and has determined that if such Bourns<sup>®</sup> standard product is considered for potential use in automotive applications, it should only be used in such sub-category of automotive applications. Any reference to Bourns<sup>®</sup> standard product in the data sheet as compliant with the AEC-Q standard or "automotive grade" does not by itself mean that Bourns has approved such product for use in an automotive application.

Bourns<sup>®</sup> standard products are not tested to comply with United States Federal Aviation Administration standards generally or any other generally equivalent governmental organization standard applicable to products designed or manufactured for use in aircraft or space applications. Bourns expressly identifies Bourns<sup>®</sup> standard products that are suitable for use in aircraft or space applications on such products' data sheets in the section entitled "Applications." Unless expressly and specifically approved in writing by two authorized Bourns representatives on a case-by-case basis, use of any other Bourns<sup>®</sup> standard product in an aircraft or space application might not be safe and thus is not recommended, authorized or intended and is at the user's sole risk.

The use and level of testing applicable to Bourns<sup>®</sup> custom products shall be negotiated on a case-by-case basis by Bourns and the user for which such Bourns<sup>®</sup> custom products are specially designed. Absent a written agreement between Bourns and the user regarding the use and level of such testing, the above provisions applicable to Bourns<sup>®</sup> standard products shall also apply to such Bourns<sup>®</sup> custom products.

Users shall not sell, transfer, export or re-export any Bourns<sup>®</sup> products or technology for use in activities which involve the design, development, production, use or stockpiling of nuclear, chemical or biological weapons or missiles, nor shall they use Bourns<sup>®</sup> products or technology in any facility which engages in activities relating to such devices. The foregoing restrictions apply to all uses and applications that violate national or international prohibitions, including embargos or international regulations. Further, Bourns<sup>®</sup> products and Bourns technology and technical data may not under any circumstance be exported or re-exported to countries subject to international sanctions or embargoes. Bourns<sup>®</sup> products may not, without prior authorization from Bourns and/or the U.S. Government, be resold, transferred, or re-exported to any party not eligible to receive U.S. commodities, software, and technical data.

To the maximum extent permitted by applicable law, Bourns disclaims (i) any and all liability for special, punitive, consequential, incidental or indirect damages or lost revenues or lost profits, and (ii) any and all implied warranties, including implied warranties of fitness for particular purpose, non-infringement and merchantability.

For your convenience, copies of this Legal Disclaimer Notice with German, Spanish, Japanese, Traditional Chinese and Simplified Chinese bilingual versions are available at:

Web Page: <u>http://www.bourns.com/legal/disclaimers-terms-and-policies</u> PDF: <u>http://www.bourns.com/docs/Legal/disclaimer.pdf</u>