

Features

- Lead free device (RoHS compliant*)
- Low profile
- High current capability
- UL 94V-0 classification

Applications

- High frequency switching power supplies
- Inverters
- Free wheeling
- Polarity protection

CD1206-B220~B2100 - Surface Mount Schottky Rectifier Diode

General Information

The markets of portable communications, computing and video equipment are challenging the semiconductor industry to develop increasingly smaller electronic components. Bourns offers Schottky Rectifier Diodes for rectification applications, in compact chip package 1206 size format, which offer PCB real estate savings and are considerably smaller than most competitive parts. The Schottky Rectifier Diodes offer a forward current of 2 A with a repetitive peak reverse voltage of 20 V up to 100 V.

Bourns® Chip Diodes conform to JEDEC standards, are easy to handle on standard pick and place equipment and their flat configuration minimizes roll away.

Electrical Characteristics (@ TA = 25 °C Unless Otherwise Noted)

Parameter	Symbol	CD1206-				Limit
		B220	B240	B260	B2100	Unit Unit
Maximum Repetitive Peak Reverse Voltage	V _{RRM}	20	40	60	100	V
Maximum RMS Voltage	V _{RMS}	14	28	42	70	V
Maximum DC Blocking Voltage	V _{DC}	20	40	60	100	V
Maximum Average Forward Rectified Current ¹	I _(AV)	2			А	
DC Reverse Current @ Rated DC Blocking Voltage (@T _J = 25 °C)	IR	0.5			mA	
DC Reverse Current @ Rated DC Blocking Voltage (@T _J = 100 °C)	IR	20 10		10	mA	
Maximum Instantaneous Forward Voltage @ 2 A ²	VF	0	.5	0.7	0.85	V
Typical Thermal Resistance ³	$R_{ heta JA}$ $R_{ heta JL}$	75 17			°C/W	
Peak forward surge current 8.3 ms single half sine-wave superimposed on rated load (JEDEC Method)	IFSM	40		А		

Notes:

- 1 See Forward Derating Curve.
- 2 Pulse test width PW = 300 μ sec, 1 % duty cycle.
- 3 Mounted on P.C. board with 0.2 x 0.2 " (5.0 x 5.0 mm) copper pad areas.

Thermal Characteristics (@ T_A = 25 °C Unless Otherwise Noted)

Parameter	Symbol	CD1206-B220~B2100	Unit
Operating Temperature Range	TJ	-55 to +125	°C
Storage Temperature Range	Тѕтс	-55 to +150	°C



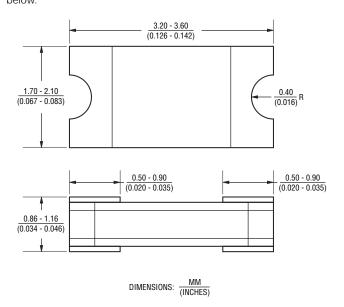
WARNING Cancer and Reproductive Harm - www.P65Warnings.ca.gov

CD1206-B220~B2100 - Surface Mount Schottky Rectifier Diode

BOURNS®

Product Dimensions

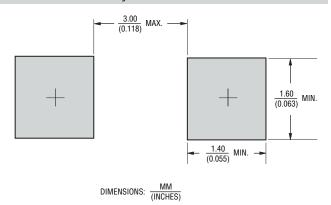
This is a lead free product, packaged with FRP substrate and is epoxy underfilled. The terminals are pure tin plated and are solderable per MIL-STD-750, Method 2026. The package weighs approximately 0.02 g. The package and dimensions are shown below.



Physical Specifications

Case	1206 (3216) Molded plastic
Terminals	Solder plated, solderable per MIL-STD-750,
	Method 2026
Polarity	Indicated by cathode band
	Anv

Recommended Pad Layout



How To Order

CD 1206 - B 2 20

Common Code
CD = Chip Diode

Package
1206

Model Series
B = Schottky Barrier Diode

Forward Current I_(AV)
2 = 2 A

Reverse Voltage
20 = 20 V
40 = 40 V

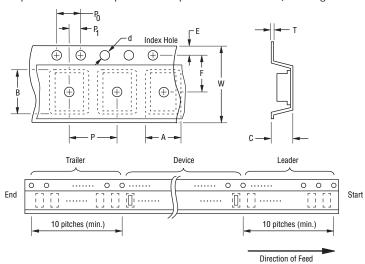
Typical Part Marking

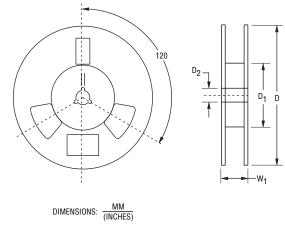
60 = 60 V 100 = 100 V

CD1206-B220	B	220
CD1206-B240	B	240
CD1206-B260	B	260
CD1204 P2100	D :	2100

Packaging Information

The product will be dispensed in Tape and Reel format (see diagram below).





Devices are packed in accordance with EIA standard RS-481-A and specifications shown here.

Item	Symbol	1206
Carrier Width	A	1.70 ±0.10
Carrier Width		(0.067 ±0.004)
Carrier Length	В	3.40 ±0.10
3		(0.134 ±0.004) 1.25 ±0.10
Carrier Depth	С	(0.049 ±0.004)
Sprocket Hole	d	1.55 ±0.05
Spreamet Here		(0.061 ±0.002)
Reel Outside Diameter	D	<u>178</u> (7.008)
Reel Inner Diameter	D ₁	$\frac{60.0}{(2.362)}$ Min.
Feed Hole Diameter	Do	13.0 ±0.20
reed Hole Diameter	D ₂	(0.512 ±0.008)
Sprocket Hole Position	E	1.75 ±0.10
		(0.069 ±0.004)
Punch Hole Position	F	$\frac{3.50 \pm 0.05}{(0.138 \pm 0.002)}$
		4.00 ±0.10
Punch Hole Pitch	Р	(0.157 ±0.004)
Sprocket Hole Pitch	Do	4.00 ±0.10
Sprocket Hole Fitch	P ₀	(0.157 ±0.004)
Embossment Center	P ₁	2.00 ±0.05
Embossment center	• 1	(0.079 ±0.002)
Overall Tape Thickness	Т	0.20 ±0.05
·		(0.008 ±0.002) 8.00 ±0.20
Tape Width	W	(0.315 ±0.008)
Reel Width	W ₁	$\frac{13.5}{(0.531)}$ Max.
Quantity per Reel	_	3,000

Specifications are subject to change without notice.

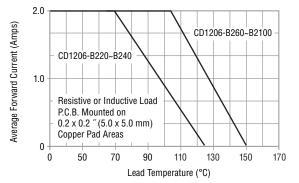
Users should verify actual device performance in their specific applications.

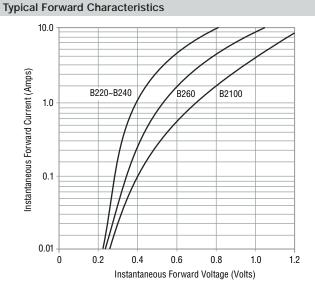
CD1206-B220~B2100 - Surface Mount Schottky Rectifier Diode

BOURNS

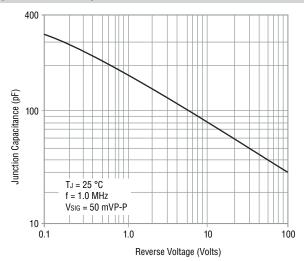
Performance Graphs

Forward Current Derating Curve

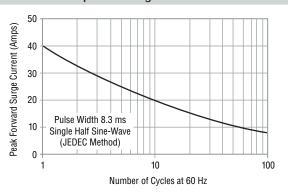




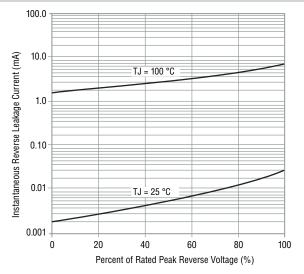
Typical Junction Capacitance



Maximum Non-Repetitive Surge Current



Typical Reverse Characteristics



BOURNS®

Asia-Pacific:

Tel: +886-2 2562-4117 Email: asiacus@bourns.com

Europe:

Tel: +36 88 885 877

Email: eurocus@bourns.com

The Americas:

Tel: +1-951 781-5500

Email: americus@bourns.com

www.bourns.com

REV. 08/19

Specifications are subject to change without notice. Users should verify actual device performance in their specific applications. The products described herein and this document are subject to specific legal disclaimers as set forth on the last page of this document, and at www.bourns.com/docs/legal/disclaimer.pdf.

Legal Disclaimer Notice



This legal disclaimer applies to purchasers and users of Bourns® products manufactured by or on behalf of Bourns, Inc. and its affiliates (collectively, "Bourns").

Unless otherwise expressly indicated in writing, Bourns® products and data sheets relating thereto are subject to change without notice. Users should check for and obtain the latest relevant information and verify that such information is current and complete before placing orders for Bourns® products.

The characteristics and parameters of a Bourns® product set forth in its data sheet are based on laboratory conditions, and statements regarding the suitability of products for certain types of applications are based on Bourns' knowledge of typical requirements in generic applications. The characteristics and parameters of a Bourns® product in a user application may vary from the data sheet characteristics and parameters due to (i) the combination of the Bourns® product with other components in the user's application, or (ii) the environment of the user application itself. The characteristics and parameters of a Bourns® product also can and do vary in different applications and actual performance may vary over time. Users should always verify the actual performance of the Bourns® product in their specific devices and applications, and make their own independent judgments regarding the amount of additional test margin to design into their device or application to compensate for differences between laboratory and real world conditions.

Unless Bourns has explicitly designated an individual Bourns® product as meeting the requirements of a particular industry standard (e.g., ISO/TS 16949) or a particular qualification (e.g., UL listed or recognized), Bourns is not responsible for any failure of an individual Bourns® product to meet the requirements of such industry standard or particular qualification. Users of Bourns® products are responsible for ensuring compliance with safety-related requirements and standards applicable to their devices or applications.

Bourns® products are not recommended, authorized or intended for use in nuclear, lifesaving, life-critical or life-sustaining applications, nor in any other applications where failure or malfunction may result in personal injury, death, or severe property or environmental damage. Unless expressly and specifically approved in writing by two authorized Bourns representatives on a case-by-case basis, use of any Bourns® products in such unauthorized applications might not be safe and thus is at the user's sole risk. Life-critical applications include devices identified by the U.S. Food and Drug Administration as Class III devices and generally equivalent classifications outside of the United States.

Bourns expressly identifies those Bourns® standard products that are suitable for use in automotive applications on such products' data sheets in the section entitled "Applications." Unless expressly and specifically approved in writing by two authorized Bourns representatives on a case-by-case basis, use of any other Bourns® standard products in an automotive application might not be safe and thus is not recommended, authorized or intended and is at the user's sole risk. If Bourns expressly identifies a sub-category of automotive application in the data sheet for its standard products (such as infotainment or lighting), such identification means that Bourns has reviewed its standard product and has determined that if such Bourns® standard product is considered for potential use in automotive applications, it should only be used in such sub-category of automotive applications. Any reference to Bourns® standard product in the data sheet as compliant with the AEC-Q standard or "automotive grade" does not by itself mean that Bourns has approved such product for use in an automotive application.

Bourns® standard products are not tested to comply with United States Federal Aviation Administration standards generally or any other generally equivalent governmental organization standard applicable to products designed or manufactured for use in aircraft or space applications. Bourns expressly identifies Bourns® standard products that are suitable for use in aircraft or space applications on such products' data sheets in the section entitled "Applications." Unless expressly and specifically approved in writing by two authorized Bourns representatives on a case-by-case basis, use of any other Bourns® standard product in an aircraft or space application might not be safe and thus is not recommended, authorized or intended and is at the user's sole risk.

The use and level of testing applicable to Bourns® custom products shall be negotiated on a case-by-case basis by Bourns and the user for which such Bourns® custom products are specially designed. Absent a written agreement between Bourns and the user regarding the use and level of such testing, the above provisions applicable to Bourns® standard products shall also apply to such Bourns® custom products.

Users shall not sell, transfer, export or re-export any Bourns® products or technology for use in activities which involve the design, development, production, use or stockpiling of nuclear, chemical or biological weapons or missiles, nor shall they use Bourns® products or technology in any facility which engages in activities relating to such devices. The foregoing restrictions apply to all uses and applications that violate national or international prohibitions, including embargos or international regulations. Further, Bourns® products and Bourns technology and technical data may not under any circumstance be exported or re-exported to countries subject to international sanctions or embargoes. Bourns® products may not, without prior authorization from Bourns and/or the U.S. Government, be resold, transferred, or re-exported to any party not eligible to receive U.S. commodities, software, and technical data.

To the maximum extent permitted by applicable law, Bourns disclaims (i) any and all liability for special, punitive, consequential, incidental or indirect damages or lost revenues or lost profits, and (ii) any and all implied warranties, including implied warranties of fitness for particular purpose, non-infringement and merchantability.

For your convenience, copies of this Legal Disclaimer Notice with German, Spanish, Japanese, Traditional Chinese and Simplified Chinese bilingual versions are available at:

Web Page: http://www.bourns.com/legal/disclaimers-terms-and-policies

PDF: http://www.bourns.com/docs/Legal/disclaimer.pdf