

Features

- Formerly J.W. Miller® model
- Shielded
- High Q value
- Inductance range: 0.1 μH to 8200 μH
- RoHS compliant*

Applications

- Filters
- Output chokes

9250A Series Molded Axial Inductor

Electrical Specifications

	Inductance			Test	SRF	DCR		
Bourns Part No.	(μ H)	Tol. (%)	Q Min.	Frequency (MHz)	(MHz) Min.	(Ω) Max.	ldc (mA)	Isat (mA)
9250A-101-RC	0.10	±10	50	25	250	0.025	1790	1790
9250A-121-RC	0.12	±10	51	25	250	0.034	1530	1530
9250A-151-RC	0.15	±10	51	25	250	0.037	1470	1470
9250A-181-RC	0.18	±10	50	25	250	0.047	1300	1300
9250A-221-RC	0.22	±10	49	25	250	0.067	1100	1100
9250A-271-RC	0.27	±10	47	25	250	0.11	855	855
9250A-331-RC	0.33	±10	46	25	250	0.13	780	780
9250A-391-RC	0.39	±10	44	25	250	0.18	670	670
9250A-471-RC	0.47	±10	44	25	235	0.25	565	565
9250A-561-RC	0.56	±10	43	25	210	0.33	490	490
9250A-681-RC	0.68	±10	42	25	190	0.45	420	420
9250A-821-RC	0.82	±10	50	25	180	0.59	370	370
9250A-102-RC	1.0	±10	40	25	140	0.07	1070	1070
9250A-122-RC	1.2	±10	44	7.9	130	0.10	895	895
9250A-152-RC	1.5	±10	44	7.9	115	0.12	815	815
9250A-182-RC	1.8	±10	44	7.9	105	0.14	775	775
9250A-222-RC	2.2	±10	44	7.9	100	0.19	650	650
9250A-272-RC	2.7	±10	44	7.9	92	0.28	535	535
9250A-332-RC	3.3	±10	44	7.9	85	0.35	480	480
9250A-392-RC	3.9	±10	44	7.9	75	0.40	450	450
9250A-472-RC	4.7	±10	44	7.9	70	0.55	380	380
9250A-562-RC	5.6	±10	44	7.9	65	0.72	335	335
9250A-682-RC	6.8	±10	50	7.9	55	1.02	280	280
9250A-822-RC	8.2	±10	50	7.9	50	1.32	250	250
9250A-103-RC	10	±10	50	7.9	46	1.62	220	220
9250A-123-RC	12	±10	55	2.5	44	2.00	200	200
9250A-153-RC	15	±10	45	2.5	49	0.80	315	250
9250A-183-RC	18	±10	45	2.5	45	0.89	300	235
9250A-223-RC	22	±10	45	2.5	41	0.96	290	220
9250A-273-RC	27	±10	45	2.5	38	1.19	260	200
9250A-333-RC	33	±10	45	2.5	34	1.37	240	190
9250A-393-RC	39	±10	50	2.5	29	1.93	205	180
9250A-473-RC	47	±10	50	2.5	27	2.11	195	175
9250A-563-RC	56	±10	50	2.5	25	2.23	190	160
9250A-683-RC	68	±10	50	2.5	21	2.70	170	150
9250A-823-RC	82	±10	50	2.5	10.5	2.44	180	140
9250A-104-RC	100	±10	50	2.5	10	3.12	160	120
9250A-124-RC	120	±10	55	0.79	9.7	3.6	150	95
9250A-154-RC	150	±10	55	0.79	8.5	4.1	140	90
9250A-184-RC	180	±10	55	0.79	8.0	4.4	135	85
9250A-224-RC	220	±10	55	0.79	7.5	5.0	125	80
9250A-274-RC	270	±10	55	0.79	7.0	5.8	115	70
9250A-334-RC	330	±10	55	0.79	6.5	6.4	110	65
9250A-394-RC	390	±10	60	0.79	6.2	7.4	105	60
9250A-474-RC	470	±10	60	0.79	5.7	9.5	92	58
9250A-564-RC	560	±10	60	0.79	4.7	10.5	90	55
9250A-684-RC	680	±10	60	0.79	4.5	11.8	80	50
9250A-824-RC	820	±10	60	0.79	4.2	13.0	80	45

Electrical specifications continued on page 2.

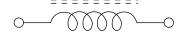


General Specifications Temperature Rise 35 °C at Idc Rated Current Inductance drop 5 % typical at Isat Operating Temperature-55 °C to +125 °C Storage Temperature.....-55 °C to +125 °C Dielectric Strength 1000 Vrms **Materials** Core.....Ferrite Wire Enameled copper Terminal Coating.....Sn Packaging Standard......500 pcs. per bag Optional.....2500 pcs. per 12-inch reel **How to Order** 9250A - 102 -- RC Model -Value Code (See table) Packaging Code

Blank = 500 pcs./bag
TR = 2500 pcs./12-inch reel Compliance Code RC = RoHS compliant* Examples: • 9250A-151-RC = 0.15 μH packaged 500 pcs./bag. • 9250A-681-TR-RC = 0.68 μH packaged

2500 pcs./12-inch reel.

Electrical Schematic



^{*}RoHS Directive 2015/863, Mar 31, 2015 and Annex. Specifications are subject to change without notice. Users should verify actual device performance in their specific applications.

The products described herein and this document are subject to specific legal disclaimers as set forth on the last page of this document, and at www.bourns.com/ docs/legal/disclaimer.pdf.

9250A Series Molded Axial Inductor

BOURNS®

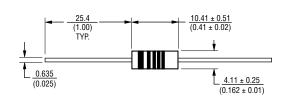
Electrical Specifications (Continued)

	Inductance			Test	SRF	DCR		
Bourns Part No.	(μH)	Tol. (%)	Q Min.	Frequency (MHz)	(MHz) Min.	(Ω) Max.	ldc (mA)	Isat (mA)
9250A-105-RC	1000	±10	60	0.79	3.8	17.5	70	40
9250A-125-RC	1200	±10	45	0.25	1.5	22.1	60	35
9250A-155-RC	1500	±10	45	0.25	1.2	26.5	55	33
9250A-185-RC	1800	±10	45	0.25	1.0	29.9	50	30
9250A-225-RC	2200	±10	45	0.25	0.97	33.8	50	27
9250A-275-RC	2700	±10	45	0.25	0.92	47.3	40	25
9250A-335-RC	3300	±10	45	0.25	0.84	53.0	40	22
9250A-395-RC	3900	±10	45	0.25	8.0	73.8	35	20
9250A-475-RC	4700	±10	45	0.25	0.74	81.6	31	19
9250A-565-RC	5600	±10	44	0.25	0.73	98.9	28	17
9250A-685-RC	6800	±10	40	0.25	0.66	111	27	16
9250A-825-RC	8200	±10	40	0.25	0.54	119	26	15

Typ. Part Marking - MIL-STD Color Code

Color	1st & 2nd Significant Figure or Decimal Point	Multiplier	Tolerance
Black	0	1	
Brown	1	10	
Red	2	100	
Orange	3	1000	
Yellow	4		
Green	5		
Blue	6		
Violet	7		
Gray	8		
White	9		
Silver			± 10 %

Product Dimensions



Example: $6.8 \mu H$, $\pm 10 \%$

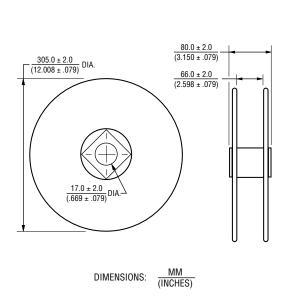
MM

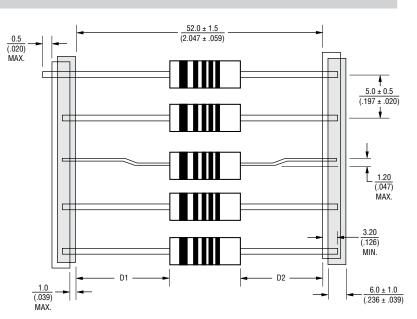
(INCHES)

DIMENSIONS:



Tape and Reel Packaging Specifications





NOTE: THE DIFFERENCE BETWEEN D1 AND D2 SHOULD NOT EXCEED 1.0 (.039).

REV. 06/19

Specifications are subject to change without notice.

Users should verify actual device performance in their specific applications.

Legal Disclaimer Notice



This legal disclaimer applies to purchasers and users of Bourns® products manufactured by or on behalf of Bourns, Inc. and its affiliates (collectively, "Bourns").

Unless otherwise expressly indicated in writing, Bourns® products and data sheets relating thereto are subject to change without notice. Users should check for and obtain the latest relevant information and verify that such information is current and complete before placing orders for Bourns® products.

The characteristics and parameters of a Bourns® product set forth in its data sheet are based on laboratory conditions, and statements regarding the suitability of products for certain types of applications are based on Bourns' knowledge of typical requirements in generic applications. The characteristics and parameters of a Bourns® product in a user application may vary from the data sheet characteristics and parameters due to (i) the combination of the Bourns® product with other components in the user's application, or (ii) the environment of the user application itself. The characteristics and parameters of a Bourns® product also can and do vary in different applications and actual performance may vary over time. Users should always verify the actual performance of the Bourns® product in their specific devices and applications, and make their own independent judgments regarding the amount of additional test margin to design into their device or application to compensate for differences between laboratory and real world conditions.

Unless Bourns has explicitly designated an individual Bourns® product as meeting the requirements of a particular industry standard (e.g., ISO/TS 16949) or a particular qualification (e.g., UL listed or recognized), Bourns is not responsible for any failure of an individual Bourns® product to meet the requirements of such industry standard or particular qualification. Users of Bourns® products are responsible for ensuring compliance with safety-related requirements and standards applicable to their devices or applications.

Bourns® products are not recommended, authorized or intended for use in nuclear, lifesaving, life-critical or life-sustaining applications, nor in any other applications where failure or malfunction may result in personal injury, death, or severe property or environmental damage. Unless expressly and specifically approved in writing by two authorized Bourns representatives on a case-by-case basis, use of any Bourns® products in such unauthorized applications might not be safe and thus is at the user's sole risk. Life-critical applications include devices identified by the U.S. Food and Drug Administration as Class III devices and generally equivalent classifications outside of the United States.

Bourns expressly identifies those Bourns® standard products that are suitable for use in automotive applications on such products' data sheets in the section entitled "Applications." Unless expressly and specifically approved in writing by two authorized Bourns representatives on a case-by-case basis, use of any other Bourns® standard products in an automotive application might not be safe and thus is not recommended, authorized or intended and is at the user's sole risk. If Bourns expressly identifies a sub-category of automotive application in the data sheet for its standard products (such as infotainment or lighting), such identification means that Bourns has reviewed its standard product and has determined that if such Bourns® standard product is considered for potential use in automotive applications, it should only be used in such sub-category of automotive applications. Any reference to Bourns® standard product in the data sheet as compliant with the AEC-Q standard or "automotive grade" does not by itself mean that Bourns has approved such product for use in an automotive application.

Bourns® standard products are not tested to comply with United States Federal Aviation Administration standards generally or any other generally equivalent governmental organization standard applicable to products designed or manufactured for use in aircraft or space applications. Bourns expressly identifies Bourns® standard products that are suitable for use in aircraft or space applications on such products' data sheets in the section entitled "Applications." Unless expressly and specifically approved in writing by two authorized Bourns representatives on a case-by-case basis, use of any other Bourns® standard product in an aircraft or space application might not be safe and thus is not recommended, authorized or intended and is at the user's sole risk.

The use and level of testing applicable to Bourns® custom products shall be negotiated on a case-by-case basis by Bourns and the user for which such Bourns® custom products are specially designed. Absent a written agreement between Bourns and the user regarding the use and level of such testing, the above provisions applicable to Bourns® standard products shall also apply to such Bourns® custom products.

Users shall not sell, transfer, export or re-export any Bourns® products or technology for use in activities which involve the design, development, production, use or stockpiling of nuclear, chemical or biological weapons or missiles, nor shall they use Bourns® products or technology in any facility which engages in activities relating to such devices. The foregoing restrictions apply to all uses and applications that violate national or international prohibitions, including embargos or international regulations. Further, Bourns® products and Bourns technology and technical data may not under any circumstance be exported or re-exported to countries subject to international sanctions or embargoes. Bourns® products may not, without prior authorization from Bourns and/or the U.S. Government, be resold, transferred, or re-exported to any party not eligible to receive U.S. commodities, software, and technical data.

To the maximum extent permitted by applicable law, Bourns disclaims (i) any and all liability for special, punitive, consequential, incidental or indirect damages or lost revenues or lost profits, and (ii) any and all implied warranties, including implied warranties of fitness for particular purpose, non-infringement and merchantability.

For your convenience, copies of this Legal Disclaimer Notice with German, Spanish, Japanese, Traditional Chinese and Simplified Chinese bilingual versions are available at:

Web Page: http://www.bourns.com/legal/disclaimers-terms-and-policies

PDF: http://www.bourns.com/docs/Legal/disclaimer.pdf